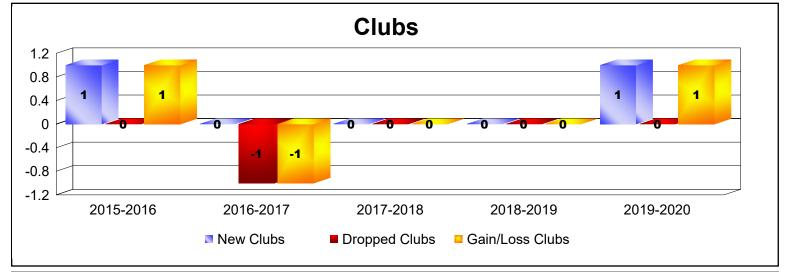
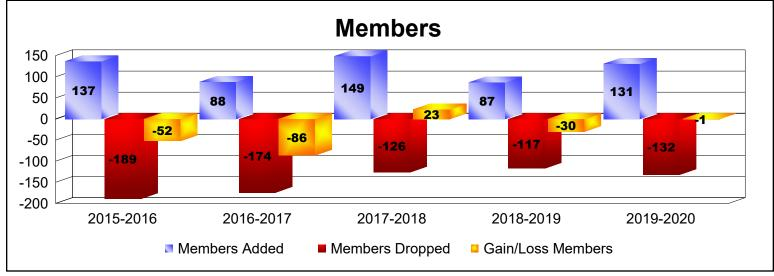
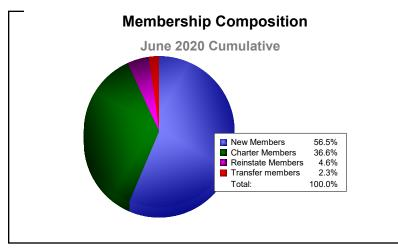
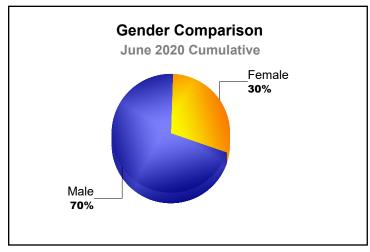
District 11 D1 As of June 2020 Cumulative

Year	New Clubs	Dropped Clubs	Gain/ Loss Clubs	New Members	Charter Members	Reinstate Members	Transfer Members	Total Member Added	Total Members Dropped	Gain/ Loss Members
2015-2016	1	0	1	100	31	5	1	137	-189	-52
2016-2017	0	-1	-1	70	0	12	6	88	-174	-86
2017-2018	0	0	0	127	2	12	8	149	-126	23
2018-2019	0	0	0	79	1	2	5	87	-117	-30
2019-2020	1	0	1	74	48	6	3	131	-132	-1
Average	0	0	0	90	16	7	5	118	-148	-29









MBR0065 Page 1 of 1 7/7/2020 3:39:11AM